

PHYSICS


Paper 3 Advanced Practical Skills 1

9702/35 October/November 2018

CONFIDENTIAL INSTRUCTIONS

Great care should be taken to ensure that any confidential information given does not reach the candidates either directly or indirectly.

No access to the Question Paper is permitted in advance of the examination.



If you have any queries regarding these Confidential Instructions, please contact Cambridge stating the Centre number, the nature of the query and the syllabus number quoted above.

email info@cie.org.uk phone +44 1223 553554 fax +44 1223 553558

This document consists of 8 printed pages.

DC (NH/CGW) 153402/2 © UCLES 2018 **CAMBRIDGE** International Examinations

[Turn over

Preparing apparatus

These Confidential Instructions detail the apparatus required for the experiments in the Question Paper. It is essential that absolute confidentiality is maintained in advance of the examination: the contents of these Confidential Instructions must not be revealed either directly or indirectly to candidates.

No access is permitted to the Question Paper in advance of the examination.

Number of sets of apparatus

The number of sets of apparatus provided for each experiment should be $\frac{1}{2}N$, where *N* is the number of candidates taking the examination. There should, in addition, be a few spare sets of apparatus available in case problems arise during the examination.

Organisation of the examination

Candidates should be allowed access to the apparatus for each experiment for one hour only. After spending one hour on one experiment, candidates should change over to the other experiment. The order in which a candidate attempts the two experiments is immaterial.

Assistance to candidates

Candidates should be informed that, if they find themselves in real difficulty, they may ask the Supervisor for practical assistance, but that the extent of this assistance will be reported to the Examiner, who may make a deduction of marks.

Assistance should only be given:

when it is asked for by a candidate, or as directed in the Notes sections of these Confidential Instructions, or where apparatus is seen to have developed a fault.

Assistance should be restricted to enabling candidates to make observations and measurements. Observations and measurements must not be made for candidates, and no help should be given with data analysis or evaluation.

All assistance given to candidates must be reported on the Supervisor's Report.

Faulty apparatus

In cases of faulty apparatus (not arising from a candidate's mishandling) that prevent the required measurements being taken, the Supervisor may allow extra time to give the candidate a fair opportunity to perform the experiment as if the fault had not been present. Any action taken must be reported on the Supervisor's Report.

Supervisor's Report

The Supervisor should complete the Supervisor's Report on pages 7 and 8 and enclose it in the envelope containing the answers of the candidates. If more than one envelope is used, a copy of the report must be enclosed in each envelope.

Question 1

Apparatus requirements (per set of apparatus unless otherwise specified)

Two stands. See Note 1.

Boss.

Clamp.

Wooden block with approximate dimensions $8 \text{ cm} \times 8 \text{ cm} \times 4 \text{ cm}$. Opposite faces of the block must be parallel.

3

1 g of adhesive putty (e.g. Blu-Tack).

Expendable spring with approximate outside diameter 15 mm, approximate coiled length 20 mm and approximate spring constant 25 Nm⁻¹ (e.g. Philip Harris product code B8G87194).

Stopwatch reading to 0.1 s or better.

180° protractor with 1° divisions. See Note 2.

Metre rule with a millimetre scale.

30 cm ruler with a millimetre scale.

Small set square.

Notes

1 At least one of the stands should be metallic and shaped as shown in Fig. 1.1 with a flat rectangular base and an approximate height of 75 cm. The base of the stand should be labelled B.



Fig. 1.1

The base of the other stand should be labelled A.

- 2 Attach white card or paper to cover the back of the protractor to make it easier to read the scale.
- **3** The apparatus should be laid out on the bench. If the apparatus is to be used by another candidate, then it should be restored to its original state. Any Blu-Tack should be removed from the apparatus and a new quantity provided.

Information required by Examiners

Sample set of numerical results, clearly labelled 'Supervisor's Results' and obtained out of sight of the candidates by the Supervisor, who should be a teacher of Physics or other competent physicist.

Question 2

Apparatus requirements (per set of apparatus unless otherwise specified)

Stand with height at least 60 cm.

Boss.

Pulley. See Note 1.

Two mass hangers each with a mass of 50g. See Note 2.

20 paper clips each with a length of approximately 3 cm.

String of approximate diameter 2 mm. See Note 3.

String of approximate diameter 1 mm. See Note 3.

Metre rule with a millimetre scale.

Access to a micrometer screw gauge (shared between, at most, four candidates).

Small container for the paper clips.

Notes

1 It should be possible to attach the pulley to the stand using the boss. A pulley with the approximate dimensions shown in Fig. 2.1 is suitable.

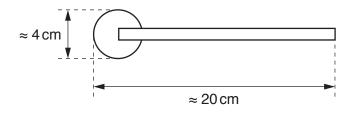


Fig. 2.1

Alternatively the pulley may be held in a clamp. Ensure that the pulley rotates freely when attached to the stand.

2 The mass hangers must have masses that are within 0.4g of each other. If necessary, add modelling clay to the bottom of the base of one of the hangers. Advise candidates not to remove the modelling clay.

If 50g mass hangers are not available, each of the mass hangers could be constructed from a 10g mass hanger and four 10g slotted masses taped on to the hanger.

3 Each of the strings should have a loop at each end and approximate dimensions as shown in Fig. 2.2.

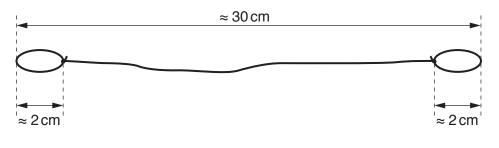


Fig. 2.2

4 The apparatus should be laid out on the bench. If the apparatus is to be used by another candidate, then it should be restored to its original state and new strings should be provided.

Information required by Examiners

Sample set of numerical results, clearly labelled 'Supervisor's Results' and obtained out of sight of the candidates by the Supervisor, who should be a teacher of Physics or other competent physicist.

Permission to reproduce items where third-party owned material protected by copyright is included has been sought and cleared where possible. Every reasonable effort has been made by the publisher (UCLES) to trace copyright holders, but if any items requiring clearance have unwittingly been included, the publisher will be pleased to make amends at the earliest possible opportunity.

To avoid the issue of disclosure of answer-related information to candidates, all copyright acknowledgements are reproduced online in the Cambridge International Examinations Copyright Acknowledgements Booklet. This is produced for each series of examinations and is freely available to download at www.cie.org.uk after the live examination series.

Cambridge International Examinations is part of the Cambridge Assessment Group. Cambridge Assessment is the brand name of University of Cambridge Local Examinations Syndicate (UCLES), which is itself a department of the University of Cambridge.

https://xtremepape.rs/

This form should be completed and sent to the Examiner with the scripts.

7

SUPERVISOR'S REPORT

The Supervisor's Report should give full details of:

- (a) any help given to a candidate (including the nature of the help given and the name and candidate number of the candidate);
- (b) any cases of faulty apparatus (including the nature of the problem, the action taken to rectify it, any additional time allowed, and the name and candidate number of the candidate);
- (c) any accidents that occurred during the examination;
- (d) any other difficulties experienced by candidates, or any other information that is likely to assist the Examiner, especially if this information cannot be discovered in the scripts.

Cases of individual hardship, such as illness, bereavement or disability, should be reported directly to Cambridge on the normal Special Consideration Form.

Information required by Examiners

For each question, please enclose a sample set of numerical results, obtained out of sight of the candidates and clearly labelled 'Supervisor's Results'.

Supervisor's Report

Supervisor's Report (continued)

Declaration

(to be signed by the Supervisor)

The preparation of this practical examination has been carried out so as to maintain fully the security of the examination.

Signed
Name
Centre number
Name of Centre

9702/35/CI/O/N/18